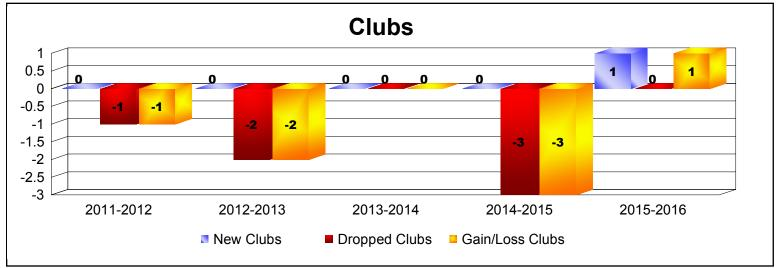
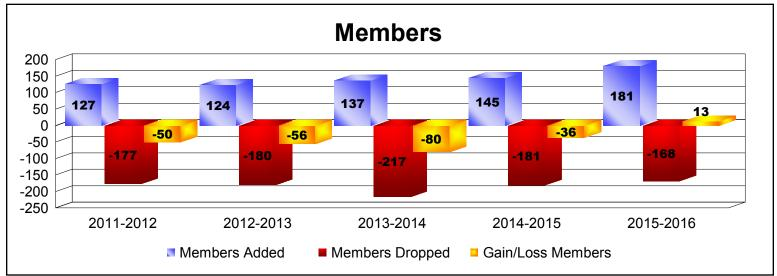
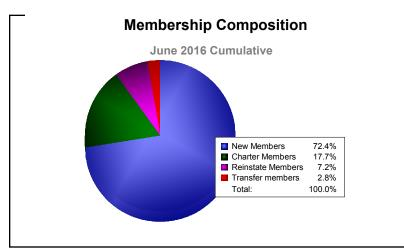
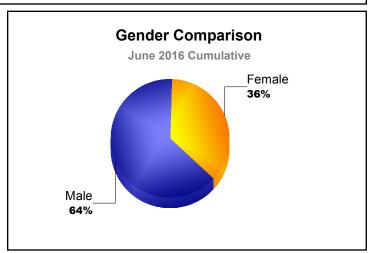
District 20 O As of June 2016 Cumulative

Year	New Clubs	Dropped Clubs	Gain/ Loss Clubs	New Members	Charter Members	Reinstate Members	Transfer Members	Total Member Added	Total Members Dropped	Gain/ Loss Members
2011-2012	0	-1	-1	114	0	10	3	127	-177	-50
2012-2013	0	-2	-2	101	0	12	11	124	-180	-56
2013-2014	0	0	0	113	0	20	4	137	-217	-80
2014-2015	0	-3	-3	120	0	19	6	145	-181	-36
2015-2016	1	0	1	131	32	13	5	181	-168	13
Average	0	-1	-1	116	6	15	6	143	-185	-42









MBR0065 Page 1 of 1 9/15/2016 10:41:30AM